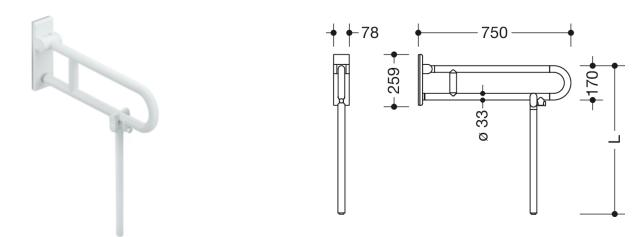
Dimensions in mm



Similar picture

Properties

Series 801 mobile folding support handle (rotatable)

- with customised floor support
- Two parallel rails, arranged on top of each other, bars joined together by a connecting arch
- Used for holding and supporting
- Can be folded upwards and, folded downwards with braking mechanism, in raised position can be turned to left or right towards the wall
- for mobile use
- for easy and flexible retrofitting on existing, preassembled mounting plate: 950.50.016, must be ordered separately
- toolless and guick installation by simple attachment of the hinged support rail
- secured by fixing screw to prevent unintentional removal ٠
- tested up to 150 kg when used with HEWI fixing material •
- Recommended maximum weight of the user: 150 kg
- Projection 750 mm, Height 252 mm and width 78 mm, Rail 33 mm in diameter
- With continuous, corrosion-protected steel core made of high-quality polyamide according to HEWI colour • chart
- Toilet roll holder 801.50.011, WC flush release (radio) 801.50.060 retrofittable
- is produced in accordance with CE and UKCA Regulation (EU) 2017/745 on medical devices
- fulfils the requirements applicable in Belgium (CWATUPE, WVG Vlaanderen) with regard to the projection of the folding support handle on the WC

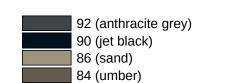
Certificates


Awards



Colours / Surfaces

99 (pure white)
98 (signal white)
97 (light grey)
95 (stone grey)





Technical information subject to alteration, 03.06.2025