
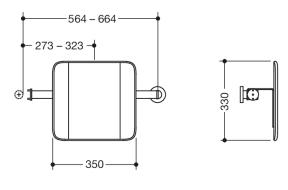
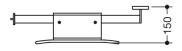
Dimensions in mm







Similar picture

## Properties

Backrest rail, System 900

- backrest with fixing rails on both sides
- serves as back support for toilet users
- one-sided installation on the wall with roses (left)
- one-sided fitting onto hinged support rails, design (A) from the System 900 (right)
- 330 mm high and 150 mm deep, backrest 350 mm wide, rail diameter 32 mm, tube thickness 2 mm
- centre-to-centre adjustable (clear dimension between the spar of the hinged support rail and the centre-tocentre of the wall fixing 564-664 mm)
- backrest made of synthetic material in HEWI colours 98 (signal white) and 92 (anthracite grey)
- connection made of high-quality stainless steel, surface satin
- including non-corrosive and tested HEWI fixing material
- fulfils the requirements to Britsh-Standard BS 8300:2009+A1:2010/Doc M.

## Awards



## **Colours / Surfaces**

98 (signal white) 92 (anthracite grey)

Technical information subject to alteration, 08.04.2024